PLANDOME ROAD

MANHASSET, NEW YORK

COTTER LAW GROUP

> PRIME STANDALONE RETAIL SPACE ADJACENT TO MANHASSET TRAIN STATION

mona retail space availab

mona

1 1 .;


DETAILS

GROUND FLOOR: 2,026 SF

CEILING HEIGHT: 11 FT 5 IN

POSSESSION: IMMEDIATE






mona

KIM LEVANDOVSKY

HIGHLIGHTS

260 PLANDOME ROAD

- Directly across from Manhasset Train Station.
- Located in one of the wealthiest communities on Long Island.
- Ownership can offer a long-term lease.
- All uses considered.
- Includes a large, freestanding sign.
- Ample parking.
- A new development directly across the street is in progress, with a national retailer and medical tenant coming soon.



mona

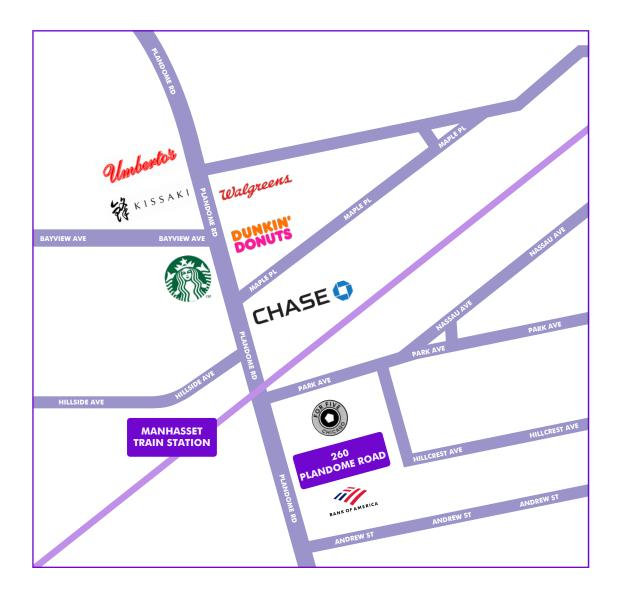
KIM LEVANDOVSKY

MAP

260 PLANDOME ROAD

SELECT NEARBY RETAIL TENANTS:

- FOR FIVE COFFEE ROASTERS
- DUNKIN DONUTS
- BANK OF AMERICA
- UMBERTO'S OF MANHASSET
- MANHASSET CINEMAS
- CHASE BANK
- STARBUCKS
- KISSAKI
- WALGREENS



mona

KIM LEVANDOVSKY

KIM LEVANDOVSKY

